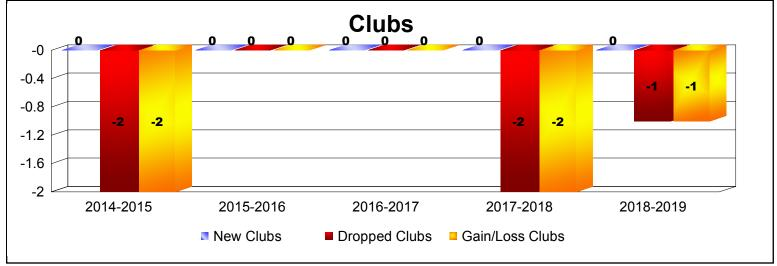
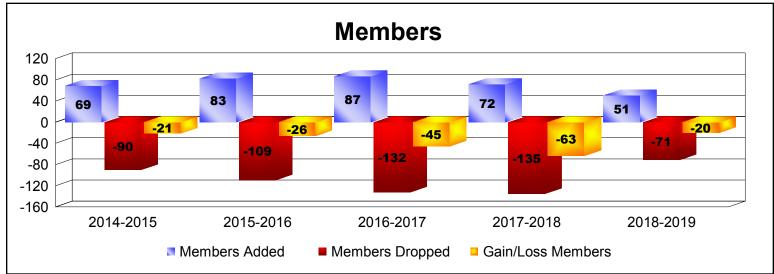
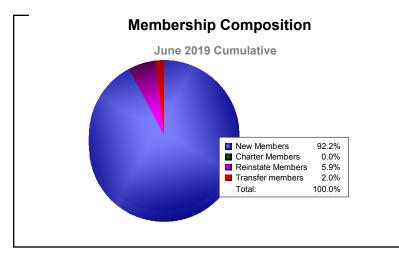
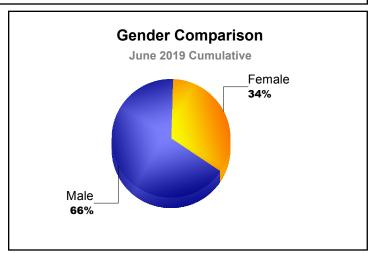
District U 4 As of June 2019 Cumulative

| Year | New Clubs | Dropped Clubs | Gain/ Loss Clubs | New Members | Charter Members | Reinstate Members | Transfer Members | Total Member Added | Total Members Dropped | Gain/ Loss Members |
|-----------|--------------|------------------|------------------------|----------------|--------------------|----------------------|---------------------|--------------------------|-----------------------------|--------------------------|
| 2014-2015 | 0 | -2 | -2 | 54 | 1 | 6 | 8 | 69 | -90 | -21 |
| 2015-2016 | 0 | 0 | 0 | 74 | 1 | 6 | 2 | 83 | -109 | -26 |
| 2016-2017 | 0 | 0 | 0 | 79 | 1 | 4 | 3 | 87 | -132 | -45 |
| 2017-2018 | 0 | -2 | -2 | 45 | 2 | 23 | 2 | 72 | -135 | -63 |
| 2018-2019 | 0 | -1 | -1 | 47 | 0 | 3 | 1 | 51 | -71 | -20 |
| Average | 0 | -1 | -1 | 60 | 1 | 8 | 3 | 72 | -107 | -35 |









MBR0065 Page 1 of 1 10/3/2019 3:11:40PM